



The perfect holiday **home from home**

Take a look at our exciting new range of holiday homes for 2025

Welcome to the 2025 range of Delta Holiday Homes

Our philosophy at Delta is to give our customers what they want, when they want it, at an affordable price.

We have added some new additions to the range for 2025

The Athena Lodge, with a beautiful studio apartment feel and a stunning modern exterior look.

The Asmara and the Arabella ,they both give a very light and airy feel to the lounge and kitchen area you feel like you're sitting at home with no compromising on space, and all at amazing value for money.

The Avalon range gives value for money across a full range of ten- foot and twelve-foot layouts we are sure there will be a layout to suit most requirements.

The Saffron deluxe is a new very affordable unit with a clean modern feel, free standing furniture and integrated fridge freezer and microwave makes this unit real value for money.

The Superior and the Superior deluxe are still a very popular model within the Delta range now with a more updated modern feel with a touch of luxury with many extras all built into an affordable price. The Superior and Superior deluxe shows that a design can work year after year and with their new look they are even more in with the modern day needs from a luxury Holiday home.

The "Countryside Deluxe" being a modern styled holiday home with great use of space and light to give a comfortable homely feel. With a country style range oven and fully equipped with a variety of appliances, this truly is a touch of genius in holiday home design. If you're looking for comfort levels at the highest standards.

The whole Delta range for 2025 has been created for customers to enjoy quality at an affordable price and give Delta Caravans a range to be proud of.



Contents



Countryside Deluxe





The Countryside Deluxe is a touch of luxury with many features including a double opening patio door with a full glass front which gives you easy access to your front decking and full frontal panoramic views. This holiday home is genius in its design with optimised space and use of lighting to create a luxury feel that is guaranteed to make you feel special. Fully equipped with many integrated appliances and an American style fridge freezer the Countryside Deluxe leaves you wanting for nothing. The bathroom has a full size bath with a shower. The spacious main bedroom also features its very own shower room and a walk in wardrobe. If you require spoiling with your new holiday home the Countryside Deluxe is the home to view.













- UPVC double glazed windows and door/s
 Gas combi central heating system
- Steel pantile roof
- PVC cladding to the exterior

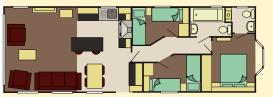
- Lagged pipes
 Exterior light
 Feature fireplace with TV points and HDMI connections
- Dining table & chairs
- Gas/electric range oven
 Stainless steel cooker hood
- Integrated dishwasher
- Integrated washer dryerInbuilt microwave
- American style fridge freezer
- Inbuilt wine cooler
- Bluetooth inbuilt speakers in the lounge
- Domestic interior doors
- Gas ram bed with under bed storage to main bedroom
- Foldout bed to lounge seating
- Vaulted ceiling throughoutThermostatic shower mixer

OPTIONAL FEATURES

• Fully galvanised chassis



40 x 14 2 Bed



41 x 14 3 Bed



Superior Deluxe

The Superior Deluxe features a double opening patio door with a full glass front which gives you easy access to your front decking and full frontal panoramic views. This holiday home is genius in its design with optimised space and use of lighting to create a luxury feel that is guaranteed to make you feel special. Fully equipped with many integrated appliances and an American style fridge freezer the Superior Deluxe leaves you wanting for nothing. The bathroom has a full size bath with a shower. The spacious main bedroom also features its very own shower room and a walk in wardrobe.

If you require spoiling with your new holiday home the Superior Deluxe is the home to view.













- UPVC double glazed windows and door/s
- Gas combi central heating system
- Steel pantile roof
- PVC cladding to the exterior

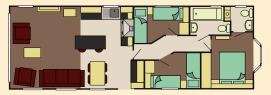
- Lagged pipesExterior lightFeature fireplace with tv points and HDMI connections
- Dining table & chairs
- Gas/electric range ovenStainless steel cooker hood
- Integrated dishwasher
- Integrated washer dryer
- Inbuilt microwave
- American style fridge freezer
- Inbuilt wine cooler
- Bluetooth inbuilt speakers in the lounge
- Domestic interior doors
- Gas ram bed with under bed storage to main bedroom
- Foldout bed to lounge seating
- Vaulted ceiling throughout
- Thermostatic shower mixer

OPTIONAL FEATURES

• Fully galvanised chassis



40 x 14 2 Bed



41 x 14 3 Bed




Superior

The Superior features a double sliding patio door within a full glass front which gives you direct access to your own deck. The living room is wonderfully inviting, with comfortable seating incorporating a fold out occasional bed and co-ordinated scatter cushions. The bedrooms, include plush headboards and co-ordinated curtains. The modern stylish kitchen has high gloss doors with under unit lighting with many integrated appliances and an American style fridge freezer.

The Superior has a light and spacious bathroom with a shower above the bath plus a second shower room featuring a large shower enclosure; both include mirrored cabinets and dual flush toilets.

If you are after a holiday home that has everything the Superior is holiday home to view.















- UPVC double glazed windows and door/s
- Gas combi central heating system
- Steel pantile roof
- PVC cladding to the exterior

- Lagged pipes
 Exterior light
 Feature fireplace with tv points and twin HDMI connections
- Dining table & chairs
- Gas oven & hob
- Stainless steel cooker hood
- Integrated dishwasher
- Integrated washer dryerInbuilt microwave
- American style fridge freezer
 Domestic interior doors
- Gas ram bed with under bed storage to main bedroom
- Foldout bed to lounge seating
 Vaulted ceiling throughout
 Thermostatic shower mixer

OPTIONAL FEATURES

• Fully galvanised chassis



40 x 13 2 Bed



41 x 14 3 Bed



41 x 14 2 Bed CL





The Athena Lodge is a modern and stylish unit featuring large glass front windows and side French doors which gives the best opportunity to enjoy your surrounding with excellent panoramic views. The Athena has optimised the design using the storage space to the max and bringing in a modern studio apartment feel .

The luxury you need to make your holiday home feel like a home is included and with addition of all the extra appliances inbuilt, washer dryer, dishwasher, 70/30 fridge freezer. The Athena has master bedroom has a huge amount of wardrobe space. The twin includes full size three foot beds and ample starage space giving a comfortable adult guest room. Any viewers to this unit will not be disappointed by the quality and style for an affordable price.

















- UPVC double glazed windows and door/s
 Gas combi central heating system
- Steel pantile roof
- PVC cladding to the exterior
- Lagged pipes
- Exterior feature spot light
 Dining table & chairs
- Gas oven
- Black modern cooker hood
- Integrated dishwasher
- Integrated washer dryer
 70/30 integrated fridge freezer
- Domestic interior doors
- Thermostatic shower mixer

OPTIONAL FEATURES

• Fully galvanised chassis





40 x 13 2 Bed



42 x 13 6" 3 Bed



42 x 13 6" 2 Bed CL

Centre lounge model is a model with upgrades as standard, please enquire for more information.



Danbury



The Danbury has a large spacious living area. The open plan layout provides a feeling of space and comfort. The dinette and kitchen area are equally as spacious. Well fitted bedrooms and large fabric headboards add to the look and feel of comfort. The modern styling and rich colours give the Danbury the feeling of luxury.

















35 x 12 2 Bed





38 x 12 2 Bed



38 x 12 3 Bed

STANDARD FEATURES

- Spacious living areaLight and airy feel
- Feature fireplace
- Steel pantile roof
- Upvc double glazed throughout

- Gas combi central heating
 Vaulted ceiling throughout
 Mirror to the lounge area
- Exterior light
- Domestic interior doors
- Large comfortable seating lounge seating area
- Fold out bed for extra sleeping accommodation
- LED lighting throughout

OPTIONAL FEATURES

- Fully galvanised chassis
- Front window option



40 x 14 2 Bed CL Wheelchair Accessible



40 x 14 3 Bed CL Wheelchair Accessible

Asmara

New for 2025, the Asmara Range has panoramic front windows allowing natural light to flow into the open plan interior. The light and airy lounge and dining area has L-shaped seating, free standing sofa and table and chairs, giving ample space to entertain family and friends. The natural colour scheme is finished with vertical blinds. The well-appointed kitchen features a high-level oven and grill and separate hob. The midnight marble worktop is complimented by the black sink, tap and accessories. Also included as standard are an integrated fridge/freezer and microwave. The bathroom has a large shower and feature vanity unit with a modern countertop sink and generous storage space. The bright, fresh bedrooms are both comfortable and practical with ample storage space.











- UPVC double glazed windows and doorsGas combi central heating

- Steel pantile roof
 PVC cladding
 Vertical blinds to lounge area
 Dining table and chairs
 Integrated fridge/freezer

- Interated mircowaveHigh level gas oven & grillSeparate hob
- Black cooker hood
- Domestic interior doors
- Fold out bed to lounge seatingThermostatic shower mixer

OPTIONAL FEATURES

• Fully galvanised chassis



36 x 12 2 Bed



41 x 12 3 Bed











The Langford is nothing less than a home from home, designed to give you the feeling of space with a modern feel. The Langford has many great features as standard including a full size bath with a shower above, 70/30 fridge freezer and a large u-shaped kitchen with an option to add a washer dryer or dishwasher if required. The main bedroom is spacious with plenty of wardrobe and drawer space to fit in all those extra holiday clothes. The Langford is a holiday home that won't disappoint you for value without sacrificing quality and style.











- UPVC double glazed windows and door/s
 Gas combi central heating
 Steel pantile roof
 PVC cladding

- Exterior light
 Feature fireplace
 Dining table and chairs
 Gas oven & hob
- Stainless steel cookerhood
- Built in 70/30 fridge freezer
- Domestic interior doors
- Foldout bed to lounge seatingVaulted ceiling throughoutThermostatic shower mixer

OPTIONAL FEATURES

• Fully galvanised chassis



40 x 13 2 Bed



41 x 13 3 Bed







Arabella



31

The open plan layout gives this range a feeling of space with a bright and airy colour scheme. The lounge has a feature fireplace and a spacious dining area perfect for entertaining family and friends. The well-equipped kitchen has generous storage space and includes an integrated microwave and 70/30 fridge/freezer. The modern bathroom has a large shower and a striking countertop basin. The main bedroom is spacious and stylishly appointed with a 5ft wide double bed.















- UPVC double glazed windows and doorsGas combi central heating

- Steel pantile roof
 PVC cladding
 Dining table and chaits
 Integrated fridge/freezer
 Interated micowave
- Gas oven & hob
- Black cooker hood
- Domestic interior doors
- Fold out bed to lounge seating
- Thermostatic shower mixer
- Countertop wash hand basin

OPTIONAL FEATURES

• Fully galvanised chassis



36 x 12 2 Bed



36 x 12 3 Bed



Woodbury

The Woodbury has large front windows making for a bright and fresh lounge. The L-shaped seating ensures there's plenty of room for everyone to sit back and relax. The kitchen is on trend with bold dark grey doors and matching appliances including an integrated fridge/freezer and microwave. The bathroom continues the modern styling with black basin taps and accessories. The holiday home is completed by comfortable bedrooms in relaxing tones of grey with the master bedroom having a useful dressing table and stool and convenient ensuite WC. This holiday home has been designed to have everything you need to make the most of your leisure time.















- UPVC double glazingCombi boiler central heating
- Steel pantile roof
 Feature fireplace
- Feature fireplace
 Pull out bed to lounge seating
 Free standing table and chairs
 Integrated mircowave
 Integrated fridge/freezer
 Gas cooker and grill
 Black cooker hood
 Haddelatered brode

- Upholstered headboard
- Ensuite wc in master bedroom
- Exterior light
- Thermostatic shower mixer

OPTIONAL FEATURES

• Fully galvanised chassis

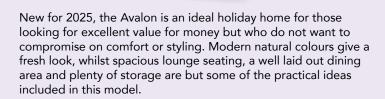


SEATS CARPETS BEDS WARDROBE BATHROOM

32 x 12 2 bed



Avalon











26 x 10 1 Bed



30 x 10 2 Bed



35 x 10 3 Bed









32 x 10 2 Bed













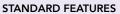


CARPETS

WARDROBE STORAGE







- UPVC double glazing
 PVC cladding
 Steel pantile pitched roof
 Vaulted ceiling throughout
 Domestic interior doors and handles
- Lagged pipes
- Lounge seating fold out bedElectric fire
- Dinette seating areaGas cooker with grill
- Space for microwave
- Integrated fridge/freezer
 Ample bedroom storage
- Modern shower room
- Thermostatic shower mixer

OPTIONAL FEATURES

• Fully galvanised chassis

35 x 12 2 Bed

35 x 12 3 Bed



Saffron Deluxe

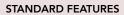


With front French doors, the Saffron Deluxe offers modern, open plan design, ideal for spending quality time with family and friends. Free standing sofas and dining table and chairs along with a well-equipped kitchen, including integrated appliances, continue the modern styling. This thoughtfully designed holiday home provides exceptional value for money, guaranteed to exceed expectations.









- Front opening french doorsUPVC double glazed windows and doors
- Gas combi central heatingSteel pantile roofPVC cladding

- Exterior light
 Exterior light
 Feature fireplace
 Dining table and chaits
 Gas oven and hob
 Integrated 70/30 fridge/freezer
- Integrated microwave
 Free standing sofas

- Pull out bed to lounge seatingThermostatic shower mixer

OPTIONAL FEATURES

• Fully galvanised chassis



36 x 12 2 Bed













Santana



Sedana









28 x 10 2 Bed



32 x 10 2 Bed

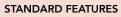




35 x 10 2 Bed

--<mark>-</mark>-

35 x 12 3 Bed



- UPVC single glazed windows and door/s
- Vaulted ceiling throughout
- Lagged pipesElectric fire
- Wrap around spacious lounge seating
- Dinette seating area
- Gas cooker with grill
- Space for microwave
- Space for fridge/ freezerAmple bedroom storage
- Modern shower room
- Thermostatic shower mixer
- Fold out bed to lounge seating
- Steel pantile pitched roof
- Double glazed windows and door/sGas central heating or electric panel heaters

OPTIONAL FEATURES

• Fully galvanised chassis



WARDROBE STORAGE BATHROOM

BEDS

35 x 10 3 Bed

35 x 12 2 Bed



Quality caravans for all seasons

When buying a caravan from Delta you can be confident in the knowledge that it has been designed by talented designers at the forefront of their industry and built by time served craftsmen using state of the art equipment and the highest quality materials. Delta Caravans are built with pride, skill and innovation, they are made to last and truly are caravans for all seasons.

Dealer



DELTA CARAVANS International Ltd., 240 Leads Road, Hull, East Riding of Yorkshire, HU7 0DF Tel: (01482) 788088 Fax: (01482) 788090 Email: info@deltacaravans.co.uk www.deltacaravans.co.uk



Whilst all the information contained in this leaflet is correct at the time of printing, it may be that because of the use of alternative materials or the shortage of supplies, alterations may have to be made to the models in this leaflet. Particulars of any changes may be obtained from your caravan dealer. All colours have been matched as close as printing techniques allow, slight variations may occur when compared to the actual fabrics.

Televisions, videos and other props are purely for display purposes only and not included with the caravan.